# HOW TO RUN AN AUDIT AGAINST A COURSE PLAN

# TABLE OF CONTENTS

Revision History	2
Introduction and Purpose	
Related Policies, Regulations, Guiding Principles, and Common Practices	2
Impacted Departments, Units, Programs, and Centers	
Before You Begin	2
Forms	2
Procedures	2
Running a Plan Audit	
Steps	2
Final Quiz	5

#### **REVISION HISTORY**

Version	Date	Name	Description
1	2.16.16	Bracken	final
2	3.4.24	Emily	Degree Works 5.1.2 Upgrade

#### INTRODUCTION AND PURPOSE

Course plans are available to provide students' guidance towards completion of their degree requirements in a term-based structure. This procedure document is intended to introduce users to Student Course Plans and show the user the distinct types of audits available for a student who has been assigned a course plan.

## RELATED POLICIES, REGULATIONS, GUIDING PRINCIPLES, AND COMMON PRACTICES

Tracking is currently disabled and not being used by UCR. When tracking is enabled, a student's completed coursework will be evaluated against their active plan to determine if they have completed their planned requirements by the planned term and are ontrack for completing their degree program on-time. The Edit view may show a tracking status, but it is not being used.

### IMPACTED DEPARTMENTS, UNITS, PROGRAMS, AND CENTERS

- 1. Registrar's Office
- 2. Graduate Division Academic Affairs Office
- 3. Academic Departments

#### **BEFORE YOU BEGIN**

If this is the first time you are reviewing this procedure, open Degree Works (https://degreeworkstest.ucr.edu//) to follow along.

#### **FORMS**

The degree audit is in Degree Works. There are no forms in Degree Works.

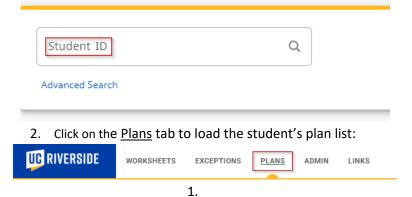
#### **PROCEDURES**

#### RUNNING A PLAN AUDIT

Using their plan, a student or Advisor can generate an audit to evaluate their degree progress. Generating an audit from the student's plans will show their progress towards their degree if all their **planned requirements** are completed successfully. Only planned requirements for future terms will apply to the planner audit.

#### **STEPS**

1. To access the plans for a student, first search for and select the student in the Degree Works interface.

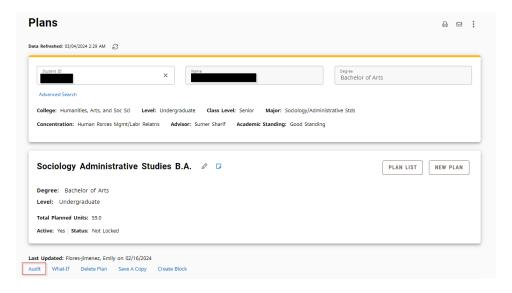


3. Select the description of the plan from the Plan List you would like to view.

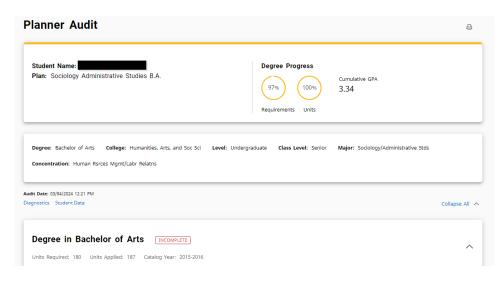
#### Plan List



4. Next select the Audit button located below the Plan Header.



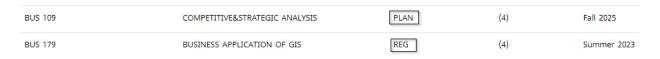
5. A new window will open with the generated audit.



6. Block requirements fulfilled by courses from the Plan will be marked with a blue In-Progress bar.



- 7. You can identify courses from the plan if the grade for a course is REG or PLAN.
  - a. Only three of the requirement types will apply to the plan audit:
    - 1. Course requirement, a single course
    - 2. Choice requirement, when there are several course options
    - 3. Non-Course, when the requirement has been completed through other means (exams, speeches, projects, personal experience etc...)



- 4. Placeholder requirements will display at the bottom of the page
  - 1. Placeholders are user-defined requirements that need to be completed as part of the degree, but a single course has not been identified



Print a Plan Audit

a. **The Audit is saved by the system for later viewing**, but you can print the audit details using the **Printer icon** at the top right corner of the audit page.

# **Planner Audit**



## FINAL QUIZ

- 1. Placeholder requirements will be displayed at the bottom of the page and are not included in the audit.
  - a TRIJE
- 2. The Audit against the Planned Courses is saved by the system so you can review it later.
  - a. FALSE, the audit is not saved on the system so you will want to print the audit details if you want to have it to review later.
- 3. Courses from the Plan will be highlighted in blue in the audit, so you know what is coming from the plan.
  - a. FALSE. Block requirements fulfilled by courses from the Plan will be marked with a blue In-Progress bar. The course grade will list REG or PLAN if the course is coming from the plan.